DQ9600

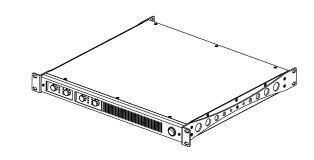
Presentation:

Super-efficient class D technology amplifiers developed to deliver high output power and proven reliability for touring and portable applications.

The DLINE series amplifiers are designed to meet the specialized needs of sound contractors. Four models have been developed to deliver high output power, wide dynamic range, low distortion, high efficiency and ease of use for a wide variety of sound reinforcement applications.

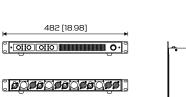
There are two models of 2-channel plus two models of 4-channel all prepared to work @2ohm with front panel LEDs to monitor power, signal and clipping at a glance and parallel XLR/M and XLR/F connectors for simple loop-through connectivity.

The series applies classical PWM circuit design and new technology protection circuit, high stability and usability, high efficiency SMPS and big current storage, intelligent limiter, multi-protection functions built for demanding environments packed in a Rack 19" – 1U lightweight enclosure. The DLINE series amplifiers are powerful, affordable, rugged and reliable, a superior solution to any portable or permanent installation.

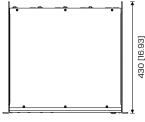


Features:

- High quality and reliable class D amplifier series
- Classical PWM circuit design and new technology
- Output power @ 80hm: 4x 1300W
- Output power @ 4ohm: 4x 2400W
- XLR/F input connectors and Speakon 4p outputs
- Modular design, no interference between channels
- Front panel LEDs to monitor power, signal and clipping
- $\,\blacksquare\,$ Integrated protection circuitry to protect amplifier and speakers
- Solid construction for 19" Rack 1U lightweight enclosure



:000000000



Dimensions in mm [in]

Technical specifications:

Type Professional class D amplifier

No. of channels 4

 RMS Power @ 80hm
 4x 1300W (1kHz / 0.1%)

 RMS Power @ 40hm
 4x 2400W (1kHz / 0.1%)

 Frequency Range
 20Hz - 20kHz. ±0.3dB

T.H.D. < 0.3%

Damping Factor $> 800 (8\Omega, 20$ Hz ~ 200 Hz)

Crosstalk > 75dB S/N ratio > 105dB

Input sensitivity 20k Ω (balanced), 10k Ω (unbalanced)

Controls Mains switch (on/off), 4x volume, Power on: Green; Signal: Green;

Indicators Clip/Protect: Red (1 per channel)

Inputs XLR/F 3p connectors
Outputs Speakon 4p connectors
AC connectors PowerCON AC input

Protections Thermal overload, DC protection, short circuit, clip limiter, temperature control

Operating Voltage 220~240V AC (factory configured), 50-60 Hz

Power consumption 2000VA

Cooling Continuous speed fan, automatic Dimensions 1RU space, 430mm depth (16.93in)

Weight 10.5Kg | 23.15lb